

5800 Second Avenue

5800 Second Avenue is an olde prewar building located in Sunset Park and boasts prime space for warehousing, distribution, or a modern repurposed use.

At just \$25psf on the usable space it's ripe for Tenants moving away from North Brooklyn or national Tenants looking to plant their flag in New York City. Two loading docks service each space. Heavy power is in place and NYU Langone would be your neighboring Tenant. Please contact us for a tour at anytime.


## 5800 Second Avenue, Brooklyn NY 11220





The Roebling Group is a licensed real estate brokerage. All information herein is intended for information purposes only and has been compiled from sources deemed reliable, but Roebling makes no warranty or representation as to the accuracy thereof. All dimensions provided are approximate. To obtain exact dimensions, Roebling advises you to hire a qualified architect or engineer.









The Roebling Group is a licensed real estate brokerage. All information herein is intended for information purposes only and has been compiled from sources deemed reliable, but Roebling makes no warranty or representation as to the accuracy thereof. All dimensions provided are approximate. To obtain exact dimensions, Roebling advises you to hire a qualified architect or engineer.







The Roebling Group is a licensed real estate brokerage. All information herein is intended for information purposes only and has been compiled from sources deemed reliable, but Roebling makes no warranty or representation as to the accuracy thereof. All dimensions provided are approximate. To obtain exact dimensions, Roebling advises you to hire a qualified architect or engineer.

## 5800 Second Avenue, Brooklyn NY 11220



Corey Cohen

646.939.7375

Amanda Bery

224.522.2379

Licensed Associate Real Estate Broker

ccohen@roeblinggroup.com

ab@roeblinggroup.com

Licensed Real Estate Salesperson

Space Available	32,500 SF 52,000 SF
Price Building Class Drive Ins Clear Height Clearance Year Built	\$25psf C 2 18' 16' 1935
Additional Notes:	-22 feet left to right 4 columns -15 feet front to back -Floor loads 250 lbs per SF
Video Tour:	<u>https://youtube.com/shorts/fOQbH</u> <u>cO8xU4</u>



The Roebling Group is a licensed real estate brokerage. All information herein is intended for information purposes only and has been compiled from sources deemed reliable, but Roebling makes no warranty or representation as to the accuracy thereof. All dimensions provided are approximate. To obtain exact dimensions, Roebling advises you to hire a qualified architect or engineer.